

Schindler 5500

Design lines, colors and materials.

Design that speaks to your senses.





Freedom of design

Create the look and feel you like. Combine colors, materials, lighting, mirrors, handrails and fixtures to achieve the ambiance that fits both your ideas and your building. Choose from one of our four interior design lines or design the whole car to your own taste.




Our favorite designs just give you an idea of what is possible and can be easily combined. If you like to be more creative, you can even design your own car.

The whole variety — in five steps only. This elevator follows your ideas.

Step 1



Combine colors and materials. Choose out of four design lines or combine with glass walls and doors.



Step 2




Select your operating panels. Integrate stainless steel or glass panels in black or white.



Step 3



Pick a floor and ceiling.Choose from stainless steel ceiling options with a matt or gold finish and matching floors.

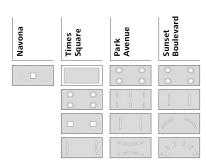


Step 4



Choose the lighting.

Create ambiance with direct or indirect lighting and different lighting designs like square, spot or curve.



Step 5



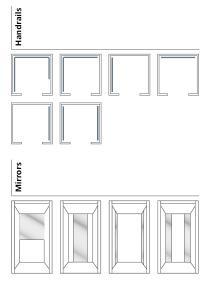
Add options.

Handrails and mirrors complete the car. Illuminated handrails and skirting are an additional highlight.

Fits your style



The bare car option allows up to 50 % of the car's rated capacity as additional weight for your interior.



Navona Functional and durable

Provide clarity and solid comfort to your car with this robust design line. Fresh colors, a contrasting rear wall, the option of three different floors or a bare floor make Navona the right choice for residential applications.

Stainless steel can be added to rear and side walls. Navona's interior stands for long lasting functionality right where it is needed.

Times Square Modern and versatile

Determine your contemporary look. Choose from warm or cool colors to create a fresh look or combine the options to enhance contrast for more depth. Select glass doors and walls for transparency. Use a bare car option to create your style and taste. Times Square adds distinctive features to any public, commercial or residential building.


Park Avenue Sophisticated and elegant

Discover pure elegance with back painted glass walls or choose wood laminate to create a more contemporary ambiance. The optional wave design, a rounded transition from ceiling to rear wall, gives your car a unique appearance. An additional highlight is a gold or silvershimmer from our metallic glass collection or a bronze or satinated grey finish on stainless steel. Matched lighting perfects the stylish design of this elevator – an ideal fit for representative buildings like high-end residential, hotels and offices.

Sunset Boulevard Inspirational and full of character


Aim high for passenger excitement in upmarket locations like hotels, clubs and restaurants. The combination of premium quality materials, captivating patterns and

splashy color gradients make this car a unique experience. Lighting and ceiling concepts create a fascinating atmosphere. Make your elevator become your stage.





Navona

Functional and durable




subject to change. All cars and options illustrated in this brochure are representative only. The samples shown may vary from the original in color and material.









Times Square Modern and versatile





Multicolor options

Play with fresh and vibrant colors. Choose from a range of warm and cold colors that look great on their own, but also stunning when combined.

Laminate and stainless steel

Create a different ambiance by selecting different materials. For a fresh look and feel, choose from colorful laminates. Stainless steel gives a more clean and modern look. Combine both materials for more individuality.

Glass walls and doors


Add panorama to your elevator. Select glass panels for side walls or rear wall, or both for complete transparency.

Walls
Laminate
Tangier Orange




Times Square

Let color speak your language.










Park Avenue Sophisticated and elegant











Back painted glass

By putting color behind glass, you create a high gloss and vibrant effect that adds a pleasant ambiance to your car. In order to make the back painted glass walls perfectly fit the overall appearance of the building, you can either choose from pre-selected colors or optionally specify any NCS (Natural Color System) color.

Wave

The optional "wave", a rounded design element that beautifully merges ceiling and rear wall, provides the car with unique elegance.

Illuminated handrails and skirting


Highlight your car with illuminated handrails and skirting for a special effect and a lasting impression.

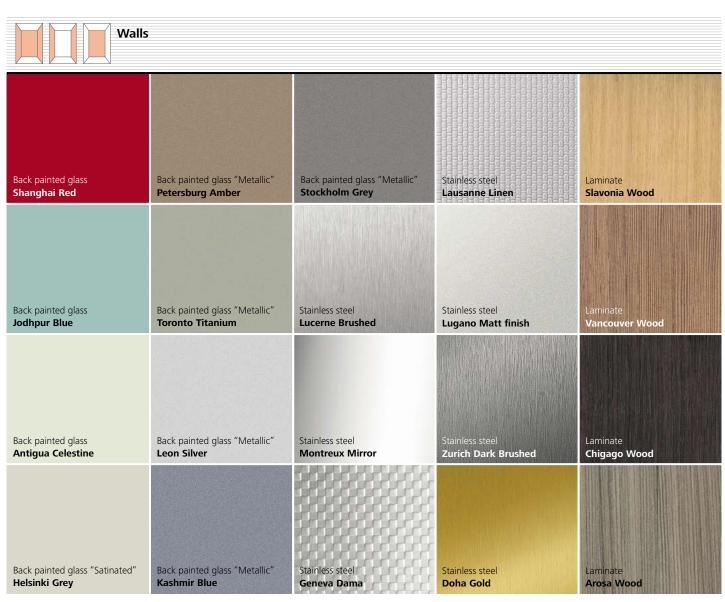
Glass walls and doors

Select transparent glass panels for side walls or rear wall, or both to add marvelous panorama to your elevator.

Park Avenue


From contemporary to elegant.





+Back painted glass option

Define your own NCS color.



Note


Specifications, options and colors are subject to change. All cars and options illustrated in this brochure are representative only. The samples shown may vary from the original in color and material.



Sunset Boulevard Inspirational and full of character







Floor Artificial granite Grey

Digital print on satinated glass

Gorgeous and intense colors, emphasized through satin glass for more elegance. From atmospheric blue-red to warm gray-beige color gradients, this design allows you to create a fascinating ambiance and an unforgettable ride experience.

Digital print on stainless steel

Create ambiance not only with colors but with eyecatching patterns printed on stainless steel. Choose clear structured geometrical forms or bold organic designs. No matter the size of your car, digital decoration patterns always look stunning.

Illuminated handrails and skirting

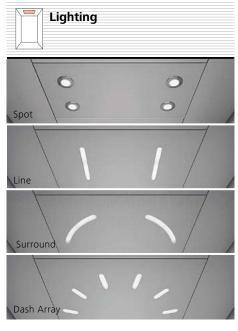
Small details, big impact. Illuminated handrails and skirting give the car a unique final touch.

Glass walls and doors


Add panorama to your elevator. Select glass panels for side walls or rear wall, or both for complete transparency.

Sunset Boulevard Digital print on stainless steel






















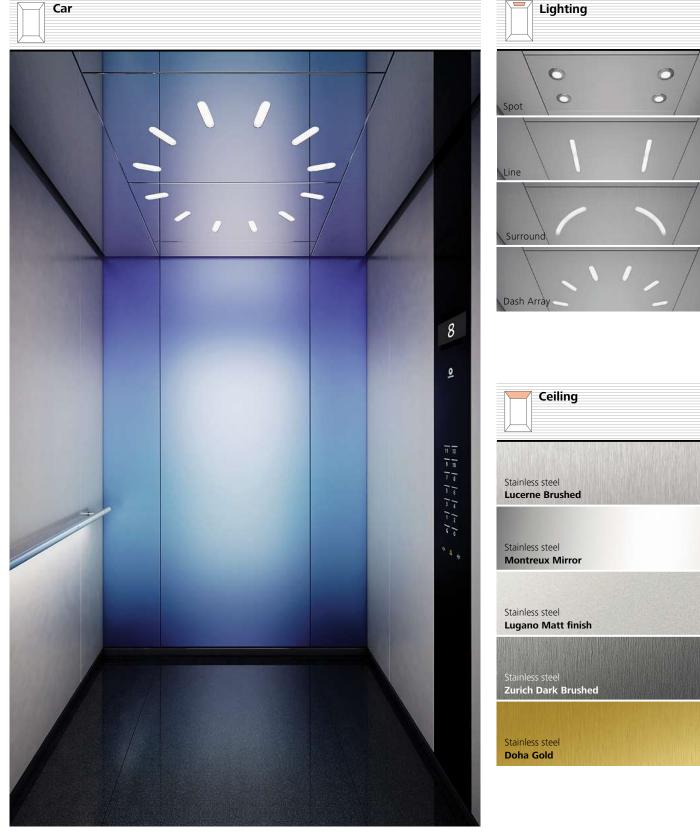


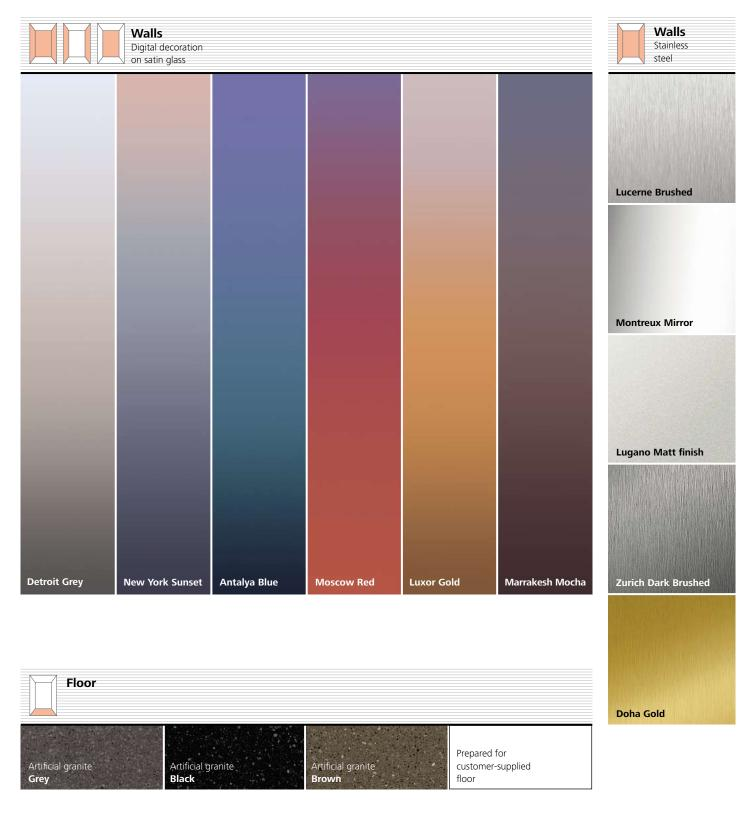
Note

Specifications, options and colors are subject to change. All cars and options illustrated in this brochure are representative only. The samples shown may vary from the original in color and material.



Sunset Boulevard Digital print on satinated glass





Note

Specifications, options and colors are subject to change. All cars and options illustrated in this brochure are representative only. The samples shown may vary from the original in color and material.

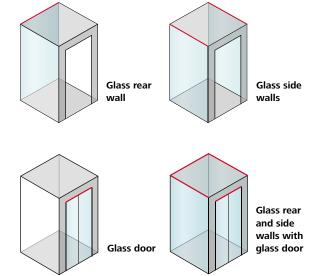
Eye-catching transparency From glass walls and doors to glass cars

Glass walls and doors for more transparency

Experience maximum visibility and unique views like never before. Select from a wide range of glass doors that suit your application. Glass can be selected for side and rear walls of the car for complete transparency or combined with other car interior materials from the Times Square, Park Avenue and Sunset Boulevard design lines.




Frames for glass walls are available in two stainless steel finishes.



иоте

Specifications, options and colors are subject to change. All cars and options illustrated in this brochure are representative only. The samples shown may vary from the original in color and material

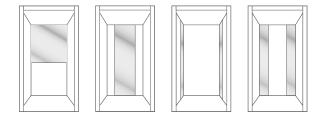




A perfect outfit with matching accessories. Fixtures and options

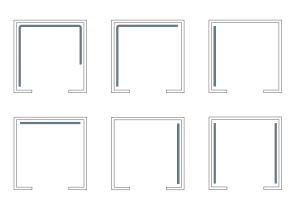
Mirrors

Mirrors always add a special sense of space to rooms and buildings. In order to give your car more appeal and depth, the side walls or the rear wall can be provided with a full-height or half-height safety-glass mirror.



Handrails


Even though your elevator travels smoothly and with almost no sound, handrails convey a feeling of security. Stainless steel handrails match the interior and shapes of your car and can be mounted to the side and rear walls. Illuminated handrails and skirting are an additional highlight and add to the overall ambiance of the car.





Landing arrangement


Schindler 5500 fixtures and landing indicators help passengers to find the way to the elevator and get to their selected destination comfortably. Choose your optimal landing arrangements for simplex and multiplex installations, surface or wall mounting.



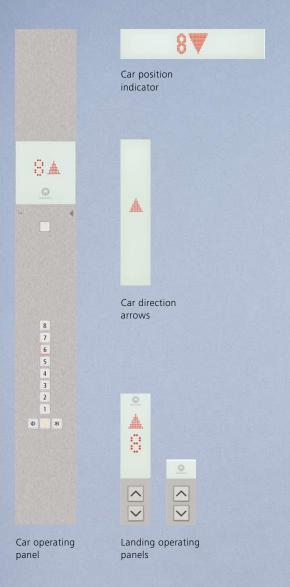








Elegant design. Easy to operate. An invitation to passenger control.



Linea 100

Functional design in stainless steel. Integrated white glass display with large, easily readable red LED dot matrix. Clear push buttons with red call confirmation.

Optional features:

- Concealed attendant box
- Key switches
- Braille on buttons



Linea 300

Versatile in decoration. Modern and robust face plate in stainless steel, mirror polished or linen. Push buttons with clear white illumination which turns red when call is recognized. Glass panel in white or black with large, easily readable, high-resolution red LED dot matrix display.

Optional features:

- TFT LCD screen
- Concealed attendant box
- Different mounting options for landing fixtures
- Key switches
- Card reader
- Braille on buttons





Landing operating panel

Finance 4 Marketing 3 Management 1 Lobby/Reception 0

PORT Terminal with card reader

Linea Vetro

Stylish and elegant full height glass panel in black or white, integrates seamlessly in the car interior. Touch sensitive operation with clearly readable high-resolution TFT LCD display. An eye-catching design for an exclusive ambiance.

Available from summer.

PORT Terminal

This new range of hall call destination terminals delivers brainpower to your building. Various PORT Terminal options are available to optimize traffic flows. For detailed information, visit www.theporttechnology.com.

More options for a better fit.

Schindler offers you numerous elevator design features and functionality options across all relevant categories. The following list provides a condensed overview of choices in each theme group. It allows you to tailor your elevator and achieve a perfect fit with your building.

Interior design

- Glass doors and glass wall panels
- LED lighting integrated in ceiling panel
- Bare car option, add up to 50% of the rated load
- Back painted glass in various colors
- Digital print on stainless steel or satinated glass
- Illuminated handrail and skirting

Performance

- Up to 8 cars in a group or extendable with PORT Technology
- Advanced drive technology
- Double entrance with parallel or selective door opening
- Active door locking
- Enhanced ride quality kit
- Remote monitoring and diagnostics

Accessibility

- Schindler PORT Technology
- Building monitoring interface
- Accessibility for passengers with disabilities
- Multi-language voice signalization
- Mechanical or touch-sensitive operating panel
- Attendant service

Security

- 3D Light curtain on doors
- Floor access control
- Interface for CCTV
- Remote alarm
- Automatic evacuation
- Fire services
- Firefighter elevator (EN81-72)
- Earthquake operation

Green

- LED lighting
- Eco Mode, enhanced standby
- Floor lighting control
- Halogen-free cabling
- Regenerative drive



To assist you in selecting the features for your building, please contact your Schindler sales representative.



Corporate Office-India

Schindler India Pvt. Ltd.

Schindler House, Main Street, Hiranandani Gardens Powai. Mumbai - 400076

Schindler Manufacturing Facility

Plot No. D-234, Near Warale Village, Chakan Phase 2 Road, MIDC Rd, Khed, Maharashtra

Find your local Schindler India office

For additional information please contact your nearest Schindler branch:

Ahmedabad

No. 401-402, 4th Floor Shivaik Satyamev Sardar Patel Ring Road Ahmedabad, Gujarat 380058

Chennai

No. 10-12, Egmore High Road Tamil Salai, opp. Udipi Home Egmore, Chennai Tamil Nadu 600008

Delhi South

Plot No. 5, 704, 7th Floor Baani Corporate One District Centre, Jasola Delhi 110025

Hyderabad

5th floor, B Block Midtown Building Rd Number 1 opp. Jalgam Vengal Rao Park Dwarakapuri, Banjara Hills Hyderabad, Telangana 500034

Kochi

No. 38/2130- C2, DND Arcade Anjumana Road, Edappally Kochi, Kerala 682024

Mangalore

No. 208, 1st Floor, Inland Avenue MG Road, Kodailbail, Mangaluru Karnataka 575003

Noida

B-417/20, Pacific Business Park Plot No-1, Site-IV, Sahibabad, IV Sahibabad Industrial Estate Ghaziabad. Uttar Pradesh 201010

Punjab

Plot No 595, 2nd Floor Phase 9, Industrial Area Sector 66, Opp Bestech Square Sahibzada Ajit Singh Nagar Punjab 160059

Assam

Chandan Nagar, Beltola Tiniali Guwahati, Assam 781028

Coimbatore

56, 2nd Floor, Bharathi Park Cross 2 Saibaba Colony, Coimbatore Tamil Nadu 641011

Goa

Shop No. S01 and S02 Landscape shire, Caranzalem Panaji, Goa 403002

Indore

304, Third Floor , NRK Biz Park Plot No. 397, 405, PU4 Scheme No. 54, Indore Madhya Pradesh 452010

Kolkata

DN 12, 7th Floor, Sector V Bidhannagar, Kolkata West Bengal 700091

Mysore

No. 441, 2nd floor Dhanalakshmi Plaza New kantharaja Urs Road T K Layout, Mysore Karnataka 570023

Odisha

Plot No N4/345, 4th Floor IRC village, Nayapalli Bhubaneshwar, Odisha 751015

Raipur

No. 207, 2nd Floor Lal Ganga Buisness Park, Pachpedi Naka, Raipur, Chhattisgarh 492001

Visakhapatanam

No. 50-37-6, 2nd Floor, Sri Sai Enclave Raja Rammohan Roy Road Nehru Nagar TPT/VUDA Colony Jagadamba Junction, Visakhapatanam Andhra Pradesh 530013

Bangalore 1

No. 785, 3rd Floor Axis Sai Jyothi, 15th Cross Road Phase I, Sarakki Extension 100 Ft. Road, J. P. Nagar Bangalore, Karnataka 560078

Dehradun

No. 64/65, Third Floor, Prabhat House Nari Ship Mandar Marg Chakrata road, Dehradun Uttarakhand 248001

Gurugram

8th Floor, Imperia Mindscape Golf Course Extension Road Sector-62, Gurugram Haryana 122001

Jaipur

Plot No. 128, Mohan Nagar Gopalpura Bypass beside Ridhi Sidhi Fly Over Jaipur, Rajasthan 302019

Lucknow

1st Floor, TC 24 Bhavya Corporate Tower Vibhuti Khand, Gomti Nagar Lucknow, Uttar Pradesh 226010

Nagpur

K Rao Complex 3rd Floor Shubhash Road opposite Gandhisagar Lake Nagpur, Maharashtra 440018

Pimpri Chinchwad

No. 1001, 10th Floor Amar Business Park Ram Nager, Baner Pune, Maharashtra 411045

Surat

C - 226, 2nd Floor, Monarch Gaurav Path, Palgam Surat, Gujarat 395009

Bangalore 2

No. 600A, 6th Floor Plama Square, Hennur Main Road Kalyan Nagar Post, Above D-mart Hennur, Bangalore Karnataka 560043

Delhi North

P.P. Trade Center, Plot No. P-1, 301 3rd Floor, Wazirpur Distt Centre Netaji Subhash Place, Pitampura New Delhi 110034

Hubli

No. 319, Marvel Artiza Vidyanagar, opposite KIMS Hubli, Karnataka 580031

Jharkhand

No. 170, 2nd Floor Harsh Complex, Tagore Hill Road Morabadi, above Bank of India Ranchi, Jharkhand 834008

Ludhiana

Sethi square, SCO No 107 First Floor, Phase 1, Urban estate dugri Ludhiana, Punjab 141002

Navi Mumbai

Plot No-05, 1803-1806 Kesar Solitaire, Palm Beach Rd Sector 19, Sanpada, Navi Mumbai Maharashtra 400705

Pune

No. 1001 and 1002, 10th Floor Vikram Monarch, University Rd Modibaug, Model Colony Shivajinagar Pune, Maharashtra 411016

Vijayawada

551-A, 1-B 3rd Floor, bearing Door No 40 Chandramoulipuram Tikkle Road, Vijayawada, Andhra Pradesh 520010

Other Locations in India

Tirupati | Madurai | Gulbarga | Solapur | Jodhpur | Bhiwandi | Shivamogga | Shimla | Jalandhar | Dhanbad | Jamshedpur | Jabalpur | Bareilly | Allahabad | Varanasi | Bilaspur | Sonipat | Aurangabad | Agra | Siliguri | Patna | Bhopal | Kanpur | Faridabad | Amritsar | Jammu | Kolhapur | Vadodara | Rajkot | Kota

